

Bergische Universität Wuppertal

Fachbereich Mathematik und Naturwissenschaften

Institute of Mathematical Modelling, Analysis and Computational Mathematics (IMACM)

Preprint BUW-IMACM 15/40

Gunnar Bali, Sara Collins, Andreas Frommer, Karsten Kahl, Issaku Kanamori, Benjamin Müller, Matthias Rottmann, Jakob Simeth

(Approximate) Low-Mode Averaging with a new Multigrid Eigensolver

September 23, 2015

 $http://www.math.uni\hbox{-}wuppertal.de$

(Approximate) Low-Mode Averaging with a new Multigrid Eigensolver

Gunnar Bali^a, Sara Collins^a, Andreas Frommer^b, Karsten Kahl^b, Issaku Kanamori^c, Benjamin Müller^d, Matthias Rottmann^{b,*}, Jakob Simeth^{a,*}

^aInstitut für Theoretische Physik, Universität Regensburg

rottmann@math.uni-wuppertal.de,
jakob.simeth@physik.uni-regensburg.de

We present a multigrid based eigensolver for computing low-modes of the Hermitian Wilson Dirac operator. For the non-Hermitian case multigrid methods have already replaced conventional Krylov subspace solvers in many lattice QCD computations. Since the γ_5 -preserving aggregation based interpolation used in our multigrid method is valid for both, the Hermitian and the non-Hermitian case, inversions of very ill-conditioned shifted systems with the Hermitian operator become feasible. This enables the use of multigrid within shift-and-invert type eigensolvers. We show numerical results from our MPI-C implementation of a Rayleigh quotient iteration with multigrid. For state-of-the-art lattice sizes and moderate numbers of desired low-modes we achieve speed-ups of an order of magnitude and more over PARPACK. We show results and develop strategies how to make use of our eigensolver for calculating disconnected contributions to hadronic quantities that are noisy and still computationally challenging. Here, we explore the possible benefits, using our eigensolver for low-mode averaging and related methods with high and low accuracy eigenvectors. We develop a low-mode averaging type method using only a few of the smallest eigenvectors with low accuracy. This allows us to avoid expensive exact eigensolves, still benefitting from reduced statistical errors.

The 33rd International Symposium on Lattice Field Theory 14 -18 July 2015 Kobe International Conference Center, Kobe, Japan

^bFachbereich Mathematik und Naturwissenschaften, Bergische Universität Wuppertal

^cDepartment of Physics, Hiroshima University

^dInstitut für Mathematik, Johannes Gutenberg Universität Mainz

^{*}Speaker.

1. Introduction and Motivation

There are many applications of eigensolvers in Lattice QCD: E.g., many physical properties are encoded in the spectrum of the Dirac operator, D, and the lowest eigenvalues and eigenvectors of $D^{\dagger}D$ can be used in low-mode averaging to reduce the noise of stochastically estimated quantities like disconnected fermion loops. However, the calculation of the lowest eigenmodes of the Dirac operator can be costly and scales with VN_{eig}^2 , where V is the lattice four-volume and N_{eig} is the number of the lowest eigenmodes and often $N_{eig} \propto V$. There are two possible ways to alleviate this problem and make eigenmodes affordable for the use in low-mode averaging and other applications [1–5]. One of them is the development of more efficient solvers, the other is to relax the precision of the eigenmodes. In this work we pursue both paths.

Several adaptive algebraic multigrid methods have been proposed in recent years as linear systems solvers for the non-Hermitian formulation; cf. [6–10]. In particular, we proposed an adaptive aggregation based domain decomposition multigrid ("DD- α AMG") method to solve linear systems with the non-Hermitian Wilson Dirac operator D and observed large speed-ups over conventional Krylov subspace methods. In what follows we present a modification of this method that allows us to also solve systems with the Hermitian version of the Dirac operator $Q = \gamma_5 D$. In order to use this linear systems solver to calculate eigenmodes of Q we employ a standard Rayleigh quotient iteration (see [11]), where shifted systems $Q - \sigma$ need to be inverted. In this process, the current eigenvector approximations are built into the interpolation in each iteration, which allows us to view the eigensolver also as a setup procedure for the multigrid method itself, and thus enables the calculation of eigenvectors corresponding to small eigenvalues to any desired accuracy. We compare a MPI-C implementation of our eigensolver with PARPACK and show that speed-ups of roughly an order of magnitude can be achieved.

Subsequently, we use this method to obtain both high and low accuracy eigenmodes of the Hermitian Dirac operator and use these in low-mode averaging which we apply to the pion- and eta-correlators. By constructing an improved estimate for approximate low-mode contributions we are able to benefit even more from the faster calculation when relaxing the target residual. The introduction of a cutoff enables us to use the test vectors from the standard DD- α AMG setup [9] without further iteration on the eigenvectors. By combining these two approaches, we obtain final statistical errors which are of roughly the same magnitude as those obtained when using exact eigenmodes but at a much smaller total cost.

The structure of this work is as follows: In Sec. 2 we describe our multigrid eigensolver algorithm for Q using Rayleigh quotient iteration and subsequently compare the performance to PARPACK in Sec. 2.2. In Sec. 3 we apply this method to low-mode averaging for the eta- and pion-correlator in the two-flavour system. After a short introduction to the main techniques, namely low-mode averaging and stochastic estimation, in Sec. 3.1 we present improvement techniques for the inexact eigenmodes (Sec. 3.2), and in Sec. 3.3 we devise a criterion to restrict the set of eigenmodes so that we can use the test vectors of the multigrid setup directly. Finally, we compare errors and the achieved speed-ups in Sec. 3.4 before we conclude in Sec. 4.

2. Algebraic Multigrid in Rayleigh Quotient Iteration

Let D be the non-Hermitian (Clover-improved) Wilson Dirac operator and $Q := \gamma_5 D$ its Hermitian version ($\gamma_5 = -\gamma_1 \gamma_2 \gamma_3 \gamma_4$) and assume that we choose a representation of the γ_i such that $\gamma_5 = \begin{pmatrix} 1 \\ -1 \end{pmatrix}$. An eigenvector $|v\rangle \neq 0$ of Q with corresponding eigenvalue λ satisfies

$$Q \mid v \rangle = \lambda \mid v \rangle. \tag{2.1}$$

If λ is small in modulus, we call $|v\rangle$ a *small eigenvector* or *low-mode*. In [9, 10] we proposed an adaptive algebraic domain decomposition method termed "DD- α AMG" for solving linear systems

$$D \mid \psi \rangle = \mid \eta \rangle. \tag{2.2}$$

The error propagator for the two-level version of our method is – as for many other two-level approaches – of the generic form

$$E_{2g} = (\mathbb{1} - MD)^{\nu} (\mathbb{1} - PD_c^{-1}RD)(\mathbb{1} - MD)^{\mu}, \tag{2.3}$$

where M denotes the smoother which is given by the Schwarz alternating procedure (SAP), μ and ν number the pre- and post-smoothing iterations, respectively. P denotes the adaptively constructed aggregation based interpolation / prolongation [6–10] and R the corresponding restriction. In order to preserve the γ_5 -hermiticity of D in the coarse grid system $D_c := RDP$, as in the other approaches just cited, we choose $P = \begin{pmatrix} P_1 & 0 \\ 0 & P_2 \end{pmatrix}$ in accordance to the ordering of spins in γ_5 , so that P fulfils

$$\gamma_5 P = P \gamma_5^c, \tag{2.4}$$

where γ_5^c is the coarse grid analogue of γ_5 . Thus, further choosing $R = P^{\dagger}$ we obtain a γ_5^c symmetric coarse operator that fulfils

$$\gamma_5^{\mathcal{E}}D_c = P^{\dagger}\gamma_5 DP = P^{\dagger}D^{\dagger}P\gamma_5^{\mathcal{E}} = D_c^{\dagger}\gamma_5^{\mathcal{E}} = (\gamma_5^{\mathcal{E}}D_c)^{\dagger}. \tag{2.5}$$

This algebraic multigrid approach for D can then be easily transferred to one for Q. In fact it has been shown already in [8] that using this construction for P and R the coarse grid corrections for D and Q are identical if one chooses $Q_c := P^{\dagger}QP$, i.e.,

$$\mathbb{1} - PQ_c^{-1}P^{\dagger}Q = \mathbb{1} - PD_c^{-1}\gamma_5^c P^{\dagger}\gamma_5 D = \mathbb{1} - PD_c^{-1}P^{\dagger}D.$$
 (2.6)

The remaining part is to find a smoother for Q and define a way to solve systems with the coarse grid system Q_c . Numerical experiments show that SAP is not suitable as a smoother for Q. Since full GMRES is known to converge for any linear system, restarted GMRES in practice may work as a smoother for Q for suitably chosen restart lengths. At the same time, GMRES is one of the most numerically stable Krylov subspace methods for indefinite systems and is thus to be expected to work well as a solver for Q_c . Therefore, we supply (restarted) GMRES as smoother and coarse grid solver which makes our algebraic multigrid solver for Q similar in spirit to the one proposed in [6-8] for D. Due to the fact that the multigrid method is adaptively constructed to

Algorithm 1: Rayleigh Quotient Iteration + algebraic multigrid

```
input: number of eigenvectors N_{eig}, desired accuracy \varepsilon
     output: eigenvectors |v_1\rangle, \ldots, |v_{N_{eig}}\rangle
 1 let |v_1\rangle, \dots, |v_{N_{eig}}\rangle be orthonormalised random vectors and \lambda_i = 0, \ \varepsilon_i = 1 \ \forall i = 1, \dots, N_{eig}
 2 build P from |v_1\rangle, \ldots, |v_{N_{eig}}\rangle
 3 while \exists \varepsilon_i : \varepsilon_i > \varepsilon do
             for all i = 1, ..., N_{eig} with \varepsilon_i > \varepsilon do
                    \sigma \leftarrow \lambda_i \cdot \max(1 - \varepsilon_i, 0)
 5
                    |v_i\rangle \leftarrow (Q-\sigma)^{-1}|v_i\rangle
 6
                    |v_i\rangle \leftarrow |v_i\rangle - \sum_{j=1}^{i-1} (\langle v_j \mid v_i\rangle) |v_j\rangle
 8
                    |v_i\rangle \leftarrow |v_i\rangle/||v_i\rangle||
                    update v_i in interpolation P
                    \lambda_i = \langle v_i \mid Q \mid v_i \rangle
10
                    \varepsilon_i = \|Q \mid v_i \rangle - \lambda_i \mid v_i \rangle \|
11
```

efficiently treat the low modes of Q on the coarse grid, it should also do so for $Q-\sigma$ as long as σ (in modulus) is sufficiently small. This then allows to construct shift-invert eigensolvers where algebraic multigrid accelerates the eigensolver. The simpler shift-invert approaches supply shifts σ close to an eigenvalue λ such that $Q-\sigma$ becomes very ill-conditioned. It has been shown in [6–10] that algebraic multigrid methods for D are less sensitive to the condition number than Krylov subspace methods. Since this also holds for algebraic multigrid for Q, the coarse grid corrections being equivalent, it appears attractive to use algebraic multigrid for Q in an eigensolver setting.

2.1 Description of the Algorithm

A standard shift-invert eigensolver approach is the Rayleigh quotient iteration (RQI, see, e.g., [11]). We now describe RQI that uses our algebraic multigrid method for the inversion of the shifted systems in detail. We initially choose a set of N_{eig} orthonormalised random vectors $|v_1\rangle,\ldots,|v_{N_{eig}}\rangle$ and corresponding eigenvalue guesses $\lambda_1=\ldots=\lambda_N=0$. Using the multigrid method each $|v_i\rangle$ is updated via one shifted inversion $|v_i\rangle\leftarrow(Q-\lambda_i)^{-1}|v_i\rangle$. Subsequently, the vectors $|v_1\rangle,\ldots,|v_{N_{eig}}\rangle$ are re-orthonormalised and the eigenvalue guesses λ_i are updated as $\lambda_i=\langle v_i|Q|v_i\rangle$. This process is iterated until the norm of the eigenvector residual $||Q|v_i\rangle-\lambda|v_i\rangle||$ is smaller than a given tolerance ε . As opposed to standard RQI, the solver that is used to solve the shifted linear systems is updated in every iteration by re-building the interpolation operator P from the recent eigenvector estimates $|v_1\rangle,\ldots,|v_{N_{eig}}\rangle$.

The described procedure is summarised in Alg. 1. In practice we do not start with entirely random vectors $|v_1\rangle, \dots, |v_{N_{eig}}\rangle$ but with the test vectors generated in the setup phase which constructs the interpolation P used in DD- α AMG. This setup procedure, described in [9], applies a small number of smoother iterations to a set of random vectors to form a first interpolation P. Then, one iteration of algebraic multigrid is applied to each test vector while keeping them orthonormal. This procedure is repeated a few times until one is satisfied with the convergence of the algebraic multigrid solver.

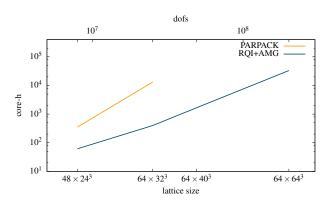


Figure 1: Comparison of PARPACK and RQI+AMG, core hours needed to compute the $N_{eig} = 20$ smallest eigenvectors of Q for lattice sizes ranging from 48×24^3 to 64^4 at constant physics.

In practice we observed that sometimes the N_{eig} computed eigenpairs $(\lambda_i, |v_i\rangle)$ are not the N_{eig} smallest pairs. Usually, the eigenpairs with λ closest to 0 are always met, but some of the remaining smallest eigenvalues might be missed. This can happen if the starting guess has only very little overlap with the direction of the desired eigenvector or if the estimate for the current eigenvalue is too large. In order to reduce the frequency of such events, we introduce an accuracy dependent damping mechanism in line 5 that restricts the magnitude of the shifts used in the shifted inversion.

2.2 Scaling and Comparison with Other Algorithms

In this section we give preliminary results for our Rayleigh quotient iteration with multigrid algorithm (RQI+AMG, Algorithm 1) that we implemented within our existing DD-αAMG framework based on the programming language C and the parallelisation interface MPI. The Rayleigh quotient iteration is performed in double precision and each inversion is computed by a double precision flexible GMRES solver preconditioned with single precision algebraic multigrid. All results that we state in this section were obtained on the Juropa machine at Jülich Supercomputing Centre, a cluster with 2,208 compute nodes, each with two Intel Xeon X5570 (Nehalem-EP) quad-core processors. This machine provides a maximum of 8,192 cores for a single job. The code is compiled with the icc-compiler using the optimisation flags -O3, -ipo, -axSSE4.2 and -m64.

In Fig. 1 we compare the amount of core hours needed to compute the $N_{eig} = 20$ smallest eigenvectors of Q with RQI+AMG and with PARPACK [12]. The latter is a publicly available parallel Arnoldi type eigensolver which is widely used in the lattice QCD community. It builds a Krylov subspace of a chosen dimension N_{kv} and estimates N_{eig} eigenvector approximations in this subspace. Thereafter the procedure is restarted, keeping the N_{eig} approximations and improving them within a new subspace which consists of the N_{eig} approximate eigenvectors and $N_{kv} - N_{eig}$ new vectors coming from a new Arnoldi iteration. In Fig. 1 we used $N_{kv} = 100$. We observe that RQI+AMG outperforms PARPACK by almost an order of magnitude already on rather small configurations of size 48×24^3 . For a lattice volume of 64×40^3 PARPACK already exceeded the 24 hours job limit with 1024 cores. The curves displayed in Fig. 1 also hints at that RQI+AMG scales better with the lattice size than PARPACK does. This is a major advantage for today's large volume simulations. Note that all configurations are at constant physics, i.e., they are all two

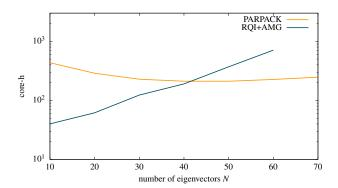


Figure 2: Comparison of PARPACK and RQI+AMG, core hours as a function of the number of smallest eigenvectors N_{eig} for a configuration size of 48×24^3 .

flavour simulations at $m_{\pi} \approx 290 \,\text{MeV}$ and a lattice spacing $a \approx 0.071 \,\text{fm}$ (more details on the used configurations can be found in [13]).

However, the situation is less in favour of RQI+AMG when we investigate the scaling with the number of desired eigenvectors N_{eig} . In Fig. 2 we compare the scaling with N_{eig} for RQI+AMG and PARPACK. For PARPACK we invariably used $N_{kv} = 200$ given that in our numerical experiments we did not see any significant difference in runtime when keeping N_{kv} constant instead of taking N_{kv} proportional to N_{eig} . Note that we always had at least $N_{eig} < \frac{1}{2}N_{kv}$. We observe that the runtime of RQI+AMG grows rapidly as the number of eigenvectors N_{eig} is increased whereas PARPACK does not show any distinct dependence on N_{eig} .

Due to the orthonormalisation process in the Arnoldi procedure, PARPACK is expected to scale with $\mathcal{O}(N_{eig}^2)$. However for small numbers of eigenvectors N_{eig} , the number of restarts in PARPACK predominates the overall computations rather than the orthonormalisation process. Since we build all N_{eig} current eigenvector approximations into the interpolation P of algebraic multigrid, the corresponding coarse operator $Q_c = P^{\dagger}QP$ has complexity $\mathcal{O}(N_{eig}^2)$, since each coarse lattice site holds $2N_{eig}$ variables which couple with each neighbouring coarse lattice site via a nonsparse $2N_{eig} \times 2N_{eig}$ coupling matrix. Solving the coarse grid system is thus expected to scale at least as $\mathcal{O}(N_{eig}^2)$. In future work we plan to investigate an eigensolver approach wherein we do not need to build P from all N_{eig} current eigenvector approximations.

Finally, in Fig. 3 we track the dependence of PARPACK and RQI+AMG on spectral fluctuations for eight statistically independent configurations for two different lattice volumes. We observe only minor fluctuations in core hours.

3. Inexact Eigenmodes and Physics Application

We now use the above described eigensolver for low-mode averaging which is employed to improve the statistical signal of connected [2, 3] and disconnected [1, 4, 5, 14] contributions to hadronic observables. In this work, we apply this method to pion- and eta-meson correlators.

Such noise reduction techniques are particularly important for quark line disconnected contributions. These arise, e.g., when calculating fermionic n-point functions of flavour-singlet quantities. For the eta-meson in the two-flavour ($n_f = 2$) theory, for example, an interpolator is given

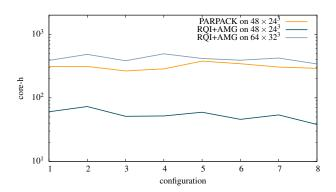


Figure 3: Comparison of PARPACK and RQI+AMG, two ensembles at different lattice sizes, 8 statistically independent configurations each.

by

$$O_x^{\eta} = \frac{1}{\sqrt{2}} \left(\bar{u}_x \gamma_5 u_x + \bar{d}_x \gamma_5 d_x \right). \tag{3.1}$$

Performing the Wick contractions to obtain the two-point function gives, in the case of massdegenerate quarks,

$$C_{\eta}(x,y) = \langle O_{x}^{\eta} \bar{O}_{y}^{\eta} \rangle$$

$$\propto \operatorname{tr} \left(D_{x,y}^{-1} \gamma_{5} D_{y,x}^{-1} \gamma_{5} \right) - n_{f} \operatorname{tr} \left(D_{x,x}^{-1} \gamma_{5} \right) \operatorname{tr} \left(D_{y,y}^{-1} \gamma_{5} \right), \tag{3.2}$$

where the first term is the connected part that can be calculated cheaply on a single source point y_0 by using γ_5 -hermiticity and translational invariance,

$$\operatorname{tr}\left(D_{x,y_0}^{-1}\gamma_5 D_{y_0,x}^{-1}\gamma_5\right) = \operatorname{tr}\left(D_{x,y_0}^{-1} \left(D_{x,y_0}^{-1}\right)^{\dagger}\right),\tag{3.3}$$

where the trace is over spin and colour indices. For the disconnected contribution, however, the propagator starts and ends at the same spacetime point and the calculation of the "loop" $D_{x,x}^{-1}\gamma_5$ would require the inversion of the full matrix. In most cases this is computationally unrealistic due to the size of D. Instead, one usually employs stochastic techniques for that (see [14] and references therein), i.e., one calculates

$$Q^{-1} = D^{-1} \gamma_5 = \frac{1}{N_{stoch}} \sum_{i}^{N_{stoch}} |s_i\rangle \langle \eta_i| + \mathcal{O}(1/\sqrt{N_{stoch}})$$
(3.4)

for a sufficiently large number N_{stoch} of stochastic solutions $|s_i\rangle$ of the linear system

$$Q \mid s_i \rangle = \mid \eta_i \rangle, \tag{3.5}$$

where $|\eta_i\rangle$ is a random noise vector with the properties

$$\frac{1}{N_{stoch}} \sum_{i}^{N_{stoch}} \mid \eta_i \rangle = \mathscr{O}(1/\sqrt{N_{stoch}}) \quad \text{and} \quad \frac{1}{N_{stoch}} \sum_{i}^{N_{stoch}} \mid \eta_i \rangle \langle \eta_i \mid = \mathbb{1} + \mathscr{O}(1/\sqrt{N_{stoch}}). \tag{3.6}$$

A common choice, which we also use, is to draw the elements of $|\eta_i\rangle$ from $\mathbb{Z}_2 + i\mathbb{Z}_2$ noise.

As is clear from Eq. (3.4), this introduces additional stochastic noise for any finite number of estimates which adds to the gauge noise. In other words, N_{stoch} must be chosen large enough so that the gauge noise dominates in the overall statistical error. This requires additional solves and becomes more expensive when going down to physical pion masses and large volumes, even with modern, e.g., multigrid based solvers.

To reduce the stochastic noise one can make use of various noise reduction techniques like partitioning [5, 15, 16], the truncated solver method [14] or low-mode averaging (for this case known as truncated eigenmode acceleration) [4, 5], to name only a few. Which combination of these methods works best will in general not only depend on the efficiency of the solver but also on the observable under consideration. The eta-correlator is known to be low-mode dominated [1], therefore, it is the ideal quantity to test our new eigensolver and investigate the use of approximate eigenpairs in low-mode averaging.

3.1 Low-Mode Averaging

The basic idea of Low-Mode Averaging (LMA) is to split the operator, e.g., the Hermitian Dirac Operator $Q = \gamma_5 D$, in two parts:

$$Q^{-1} = Q_{low}^{-1} + Q_{high}^{-1}, (3.7)$$

where Q_{low}^{-1} contains the the contributions to Q^{-1} from the N_{eig} lowest eigenmodes:

$$Q_{low}^{-1} = \sum_{i}^{N_{eig}} \frac{1}{\lambda_i} \mid v_i \rangle \langle v_i \mid .$$
 (3.8)

 Q_{high}^{-1} is the remaining part of Q^{-1} .

For the eta-correlator (cf. Eq. (3.2)), low-mode averaging works as follows: We need to calculate both the connected (pion) correlator $C_{con}(x,y) = \text{tr}(Q_{x,y}^{-1}Q_{y,x}^{-1})$ and the disconnected contribution $C_{dis}(x,y) = \text{tr}(Q_{x,y}^{-1}) \text{tr}(Q_{y,y}^{-1})$. LMA can be used for both terms: The connected term, averaged over the spatial volume and only depending on the Euclidean time distance t, reads

$$C_{con}(t) = C_{con}^{low}(t) + C_{con}^{high}(t) = C_{con}^{low}(t) + \left(C_{con}^{p2a}(t) - C_{con}^{low,p2a}(t)\right), \tag{3.9}$$

where with $x = (\mathbf{x}, t_0 + t)$, $y = (\mathbf{y}, t_0)$, $y_0 = (\mathbf{y}_0, t_0)$ the individual terms are given as

$$C_{con}^{low}(t) = \frac{1}{V} \sum_{\mathbf{x}, \mathbf{y}, t_0} \text{tr} \left[(Q_{low}^{-1})_{x, y} (Q_{low}^{-1})_{y, x} \right], \tag{3.10}$$

$$C_{con}^{low,p2a}(t) = \sum_{\mathbf{x}} \text{tr}\left[(Q_{low}^{-1})_{x,y_0} (Q_{low}^{-1})_{y_0,x} \right], \tag{3.11}$$

$$C_{con}^{p2a}(t) = \sum_{\mathbf{x}} \text{tr} \left[\left(D^{-1} \right)_{x,y_0} \left(D^{-1} \right)_{x,y_0}^{\dagger} \right]. \tag{3.12}$$

The splitting is performed in a straight-forward way: First, we calculate the low-mode contribution C_{con}^{low} which uses the full (all-to-all) information contained in the eigenmodes. The high-mode correction (the terms in the brackets of Eq. (3.9)) is calculated from the exact point-to-all twopoint function C_{con}^{p2a} and $C_{con}^{low,p2a}$ obtained from the eigenmodes at point y_0 .

For the disconnected terms, we correlate two loops at times t_0 and $t_0 + t$,

$$C_{dis}(t) = \frac{1}{N_t} \sum_{t_0} L(t_0 + t) L(t_0), \tag{3.13}$$

where low-mode substitution is applied to the calculation of the individual loops:

$$L(t) = \sum_{\mathbf{x}} \text{tr} \left[Q_{x,x}^{-1} \right] = L^{low}(t) + L^{high}(t). \tag{3.14}$$

Again, we calculate the low-mode contribution using Eq. (3.8),

$$L^{low}(t) = \sum_{\mathbf{x}} \text{tr}\left[(Q_{low}^{-1})_{x,x} \right]. \tag{3.15}$$

To remove the high modes from Q, we use the orthonormal projector

$$\mathscr{P} = \mathbb{1} - \sum_{i}^{N_{eig}} |v_i\rangle\langle v_i|, \qquad (3.16)$$

and estimate

$$L^{high}(t) = \sum_{\mathbf{x}} \operatorname{tr}\left[(\mathscr{P}Q)_{x,x}^{-1} \right]$$
 (3.17)

stochastically. Note that $\mathcal{P}Q = Q\mathcal{P}$ in this case.

If the low-modes dominate, as is the case for the eta-correlator, less estimates in the calculation of Q_{high}^{-1} are required to achieve a given accuracy. However, the overall cost can be dominated by the calculation of the eigenmodes. Therefore, low-mode averaging is often only cost-effective if the eigenmodes can be reused many times.

3.2 Approximate Low-Mode Averaging

Besides the development of faster eigensolvers, it is also possible to reduce the cost of LMA by relaxing the eigenmode tolerance in the eigensolver and then correct for this reduced accuracy.

We denote the *i*-th approximate eigenpair of Q as $(\tilde{\lambda}_i, |\tilde{v}_i\rangle)$ with the eigenmode accuracy

$$\varepsilon_{i} = \left\| Q \mid \tilde{v}_{i} \rangle - \tilde{\lambda}_{i} \mid \tilde{v}_{i} \rangle \right\|, \tag{3.18}$$

and assume that the $|\tilde{v}_i\rangle$ are orthonormalised. Further, we define a matrix

$$A_{ij} = \langle \tilde{v}_i \mid Q \mid \tilde{v}_j \rangle, \tag{3.19}$$

which we will use to account for the inexactness of the eigenmodes: With $|\delta v_i\rangle$ denoting the error of the approximate eigenvector we have

$$|\tilde{v}_i\rangle = |v_i\rangle + |\delta v_i\rangle. \tag{3.20}$$

Writing *A* in these terms

$$A_{ij} = \lambda_i \delta_{ij} + \lambda_i \langle v_i \mid \delta v_i \rangle + \lambda_i \langle \delta v_i \mid v_i \rangle + \langle \delta v_i \mid Q \mid \delta v_i \rangle, \tag{3.21}$$

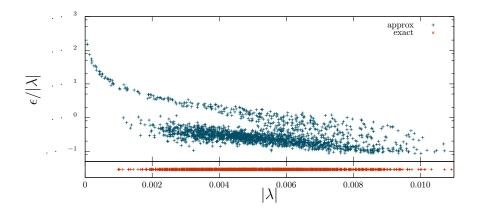


Figure 4: The lowest 30 eigenvalues of Q on each of 64 configurations on a $40^3 \times 64$ volume at $m_{\pi} \approx 290 \,\text{MeV}$. The bottom section shows the exact ($\varepsilon \leq 10^{-8}$) spectrum. The upper plot relates the eigenvalues taken directly after the Multigrid setup with their relative accuracies $\frac{\varepsilon}{|\lambda|}$.

shows that A would be diagonal if the eigenmodes were exact, i.e., if all $\delta v_i = 0$. Using the inverse of A instead of the inverse eigenvalues in Eq. (3.8) the expression for the low-mode part of the Hermitian propagator generalises to

$$\tilde{\mathcal{Q}}_{low}^{-1} = \sum_{i,j}^{N_{eig}} \left(A^{-1} \right)_{ij} \mid \tilde{v}_i \rangle \langle \tilde{v}_j \mid . \tag{3.22}$$

Using this corrected inverse for LMA amounts to replacing Q_{low}^{-1} by \tilde{Q}_{low}^{-1} in Eqs. (3.10) to (3.12) and Eq. (3.15). Note that in the exact case Eq. (3.22) is identical to Eq. (3.8). The high mode part is now obtained by replacing \mathscr{P} in Eq. (3.8) by an oblique projection

$$\widetilde{\mathscr{R}} = \mathbb{1} - \sum_{i,j}^{N_{eig}} Q \mid \widetilde{v}_i \rangle (A^{-1})_{ij} \langle \widetilde{v}_j \mid . \tag{3.23}$$

Taking A^{-1} instead of the inverse eigenvalues improves the estimate for Q_{low}^{-1} by combining information from the full space spanned by the inexact eigenvectors. Note that $\operatorname{tr}\left(Q\tilde{Q}_{low}^{-1}\right)=12N_{eig}$. When combining Eq. (3.22) and Eq. (3.23) together either with Eq. (3.17) or Eq. (3.9) we still obtain unbiased results.

3.3 Use of Multigrid Test Vectors in LMA

One can go even one step further: Studying the multigrid approach, we observe that the test vectors can already be quite accurate eigenvectors directly after our initial multigrid setup phase. In the ensemble considered here, the precision after 30 setup iterations is of the order $\varepsilon \approx 10^{-3}$ and it turns out that we can indeed use the test vectors as approximate eigenmodes for LMA.

At the beginning the multigrid test vectors are initialised to random vectors and, since the ensemble average of $\langle r \mid Q \mid r \rangle$ vanishes (where $\mid r \rangle$ is a random vector), this has the consequence, that some of the initial eigenvalues are systematically underestimated and the resulting approximate eigenmodes do not respect the mass gap. Including these will obviously affect the quality of Q_{low}^{-1} .

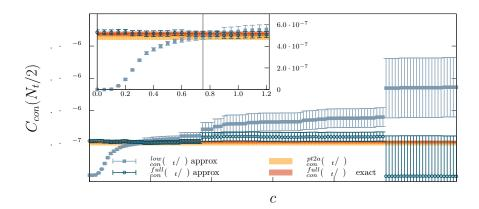


Figure 5: The connected pseudoscalar two-point correlator at $t = \frac{N_c a}{2}$ using only the eigenmodes that have a relative error smaller than c. The boxes show the contribution coming only from the inexact low-modes, whereas the circles show the corrected two-point function. For comparison, the red bar shows the value that can be obtained when using 20 exact eigenmodes with $\varepsilon \le 10^{-8}$ and the yellow bar marks the conventional point-to-all result.

Luckily, such deviations can be detected by studying the relative precision $\varepsilon/|\tilde{\lambda}|$ of the eigenmodes, see Fig. 4. It turns out that the eigenvalues not respecting the mass gap are the ones with large $\varepsilon/|\tilde{\lambda}|$. By imposing a cutoff, we restrict the set of eigenpairs used in our computation,

$$\left\{ (\tilde{\lambda}, |\tilde{v}\rangle, \varepsilon) \right\} \to \left\{ (\tilde{\lambda}, |\tilde{v}\rangle, \varepsilon) \quad \left| \quad \frac{\varepsilon}{|\tilde{\lambda}|} \le c \right\}. \tag{3.24}$$

Any normalisation cancels from the above ratio making this choice of cutoff independent of lattice volume and pion mass. Once a reasonable cutoff value c has been found, it can be used on different ensembles.

An ideal benchmark quantity for selecting the cutoff is the low-mode contribution to the connected two-point function: It can be calculated without stochastic estimation, i.e., it has gauge fluctuations only and the calculation is cheap. Fig. 5 shows how C_{con}^{low} varies with the cutoff. The depicted data are the values at the central timeslice where the relative contributions of the low-modes are largest and therefore the effect of using inexact modes can be detected most easily. If c is chosen too big we encounter large errors both in C_{con}^{low} and C_{con}^{full} due to the weight given to some irrelevant directions by underestimated eigenvalues. In contrast, if c is small, we will not benefit from LMA. In any case, after adding the high-mode correction (cf. Eq. (3.9)), within errors we always obtain the correct result, as shown by the horizontal bands for the point-to-all and the LMA case. We find that a cutoff of c = 0.75 is a good compromise.

Again we stress that, although the low-mode part is affected by both the number and the accuracy of the eigenmodes, the full, high-mode corrected quantity is stable and unbiased. Varying the cutoff empirically demonstrates the validity of this statement.

3.4 Results

For a first practical test, we use the same ensemble as in the previous sections: A moderately large volume of $V = 40^3 \times 64$ with two sea quark flavours generated by QCDSF at a pion mass of $m_{\pi} \approx 290 \,\text{MeV}$ ($Lm_{\pi} \approx 4.19$) and an inverse coupling $\beta = 5.29$ (corresponding to a lattice spacing

 $a \approx 0.071$ fm), see, e.g., [13] for the simulation details. This allows us to explore the methods at moderate costs but under real-world conditions. To reduce excited states contributions we use 400 steps of Wuppertal smearing [17] with smearing parameter $\delta = 0.25$ for the quark sources and sinks and also for the eigenvectors. The gauge field used within the quark smearing is APE-smeared [18] with weight factor $\alpha = 0.25$.

We perform our calculations on 64 independent configurations. On each of these we compute 30 inexact eigenmodes, just performing the multigrid setup with 30 steps and no further Rayleigh quotient iteration on the test vectors. These inexact eigenmodes have an accuracy of typically $\varepsilon \approx 10^{-3}$. On average, three out of the 30 modes are excluded by our cutoff choice c = 0.75. To compare and verify the inexact results, we also compute the smallest 20 eigenmodes using the algorithm described in Sec. 2 with a tolerance of $\varepsilon = 10^{-8}$. We refer to them as "exact".

Fig. 6 shows the connected (pion) correlator and its relative errors. Due to the spatial volume averaging, LMA works very well in this case. The connected contribution gives already a first indication that our improvement techniques work: We obtain nearly the same errors with approximate LMA as with exact eigenmodes. For the disconnected contribution, we employ time dilution [16, 19, 20] with a distance $\Delta t = 4a$ in all cases. In this case the data of both exact and approximate LMA agree with the points for which no low-mode averaging has been used as can be seen from Fig. 7. The central values show a slightly smoother behaviour. When combining the connected and the disconnected data to form the eta-correlator in Fig. 7, the errors increase towards larger times and we find that the data do not obey the expected exponential decay. This is probably an effect of our limited statistics and insufficient sampling of topological sectors [20].

The previous plots show that both exact and inexact LMA reduce the errors. Alternatively, one could of course also increase the number of stochastic estimates N_{stoch} so that LMA is not necessary. Fig. 8 shows the quadratic error, averaged over the first ten time slices – after that point the noise grows rapidly – depending on the number of stochastic solves. This comparison shows the efficiency of LMA: In all cases, roughly twice as many inversions are necessary without LMA. Approximate and exact LMA are nearly equivalent. Finally, the most interesting question is how the methods compare at fixed computational cost. Fig. 8 shows the actual compute time needed for one configuration to obtain a certain error in the eta-correlator. It turns out that using the described methods we can reduce the cost of LMA by a factor of roughly ten. This speed-up means approximate LMA is cost-efficient and feasible for the use in large-scale computations, even if only a small number of different n-point functions needs to be computed.

4. Conclusions and Outlook

We made $DD-\alpha AMG$ available for Q by replacing the domain decomposition smoother by GMRES and integrated it into a Rayleigh quotient iteration in order to compute the smallest eigenpairs of Q. For moderate numbers of eigenpairs we obtained speed-ups of roughly an order of magnitude over PARPACK. We plan to work on improving the scaling with the number of eigenpairs and furthermore to explore possible benefits by incorporating multigrid in other shift-and-invert based eigensolvers.

Moreover, when just using the multigrid setup test vectors, our improved techniques for inaccurate eigenpairs enable us to get a decent signal for the pion- and eta-correlator that is comparable

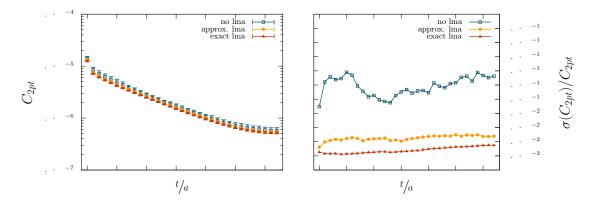


Figure 6: The connected pseudoscalar (pion) correlator (left) and its relative error at each timeslice (right), calculated with exact (red triangles), inexact (orange circles) and without (blue boxes) LMA.

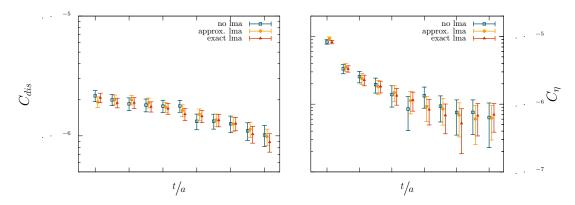


Figure 7: The disconnected contribution (left) and the full eta-correlator (right), calculated with exact (red triangles), inexact (orange circles) and without (blue boxes) LMA, each using $N_{stoch} = 20$ stochastic estimates. The points are slightly shifted horizontally to improve visibility.

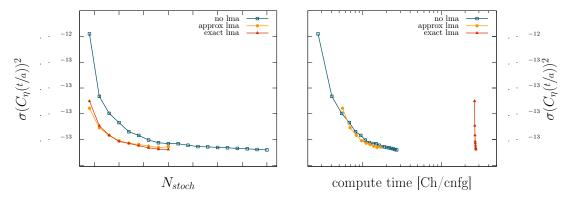


Figure 8: The average quadratic error of the first ten timeslices of the eta-correlator using exact (red triangles), inexact (orange circles) and no low-mode averaging (blue boxes). The left plot shows how many stochastic estimates N_{stoch} are needed to obtain a certain error (on our limited statistics of 64 configurations). The right plot compares the actual cost on SuperMUC at LRZ, taking the time for the calculation of the eigenmodes and the stochastic estimation into account.

to the result one obtains when using exact eigenpairs, at only a fraction of the cost. Of course whether this is possible or whether one needs a few iterations on the eigenvector approximations will depend on the observable and also strongly on the volume and pion mass.

For smaller pion masses when inversions become more expensive and the spectrum is even more low-mode dominated the speed-up may be even more pronounced. We will report on this in a forthcoming publication. Also, the required number of eigenmodes at different volumes and an optimal tuning of the multigrid setup will be investigated, steps that are needed to get an optimal speed-up from which we will benefit in future high-statistics measurements.

This work is partially funded by Deutsche Forschungsgemeinschaft (DFG) within the transregional collaborative research centre 55 (SFB-TRR55). All numerical results in Sec. 2.2 were obtained on Juropa at Jülich Supercomputing Centre (JSC) through NIC grant HWU12. We also acknowledge computer time on SuperMUC at the Leibniz Rechenzentrum in Garching.

References

- H. Neff, N. Eicker, T. Lippert, J. W. Negele, and K. Schilling, Phys. Rev. D64, 114509 (2001), hep-lat/0106016.
- [2] T. A. DeGrand and S. Schaefer, Comput. Phys. Commun. 159, 185 (2004), hep-lat/0401011.
- [3] L. Giusti, P. Hernandez, M. Laine, P. Weisz, and H. Wittig, JHEP **04**, 013 (2004), hep-lat/0402002.
- [4] G. S. Bali, H. Neff, T. Duessel, T. Lippert, and K. Schilling (SESAM), Phys. Rev. **D71**, 114513 (2005), hep-lat/0505012.
- [5] J. Foley, K. Jimmy Juge, A. O'Cais, M. Peardon, S. M. Ryan, and J.-I. Skullerud, Comput. Phys. Commun. 172, 145 (2005), hep-lat/0505023.
- [6] R. Babich, J. Brannick, R. C. Brower, M. A. Clark, T. A. Manteuffel, S. F. McCormick, J. C. Osborn, and C. Rebbi, Phys. Rev. Lett. **105:201602** (2010).
- [7] J. Brannick, R. C. Brower, M. A. Clark, J. C. Osborn, and C. Rebbi, Phys. Rev. Lett. 100:041601 (2007).
- [8] J. C. Osborn, R. Babich, J. Brannick, R. C. Brower, M. A. Clark, S. D. Cohen, and C. Rebbi, PoS LATTICE2010:037 (2010), 1011.2775.
- [9] A. Frommer, K. Kahl, S. Krieg, B. Leder, and M. Rottmann, SIAM J. Sci. Comp. 36, A1581 (2014).
- [10] A. Frommer, K. Kahl, S. Krieg, B. Leder, and M. Rottmann, arXiv:1307.6101 (2013), 1307.6101.
- [11] Y. Saad, Numerical Methods for Large Eigenvalue Problems: Revised Edition, Classics in Applied Mathematics (SIAM, 2011), ISBN 9781611970739, URL https://books.google.de/books?id=gViDLbUDjZ8C.
- [12] D. Sorensen, R. Lehoucq, C. Yang, and K. Maschhoff, *PARPACK*, http://http://www.caam.rice.edu/software/ARPACK, used version: 2.1, September 1996.
- [13] G. S. Bali, S. Collins, B. Gläßle, M. Göckeler, J. Najjar, R. H. Rödl, A. Schäfer, R. W. Schiel, A. Sternbeck, and W. Söldner, Phys. Rev. D90, 074510 (2014), 1408.6850.
- [14] G. S. Bali, S. Collins, and A. Schäfer, Comput. Phys. Commun. 181, 1570 (2010), 0910.3970.
- [15] S. Bernardson, P. McCarty, and C. Thron, Comput. Phys. Commun. 78, 256 (1994).
- [16] J. Viehoff, N. Eicker, S. Güsken, H. Hoeber, P. Lacock, T. Lippert, K. Schilling, A. Spitz, and P. Überholz (TXL), Nucl. Phys. Proc. Suppl. 63, 269 (1998), hep-lat/9710050.
- [17] S. Güsken, U. Löw, K. H. Mütter, R. Sommer, A. Patel, and K. Schilling, Phys. Lett. **B227**, 266 (1989).
- [18] M. Falcioni, M. L. Paciello, G. Parisi, and B. Taglienti, Nucl. Phys. **B251**, 624 (1985).
- [19] A. O'Cais, K. J. Juge, M. J. Peardon, S. M. Ryan, and J.-I. Skullerud (TrinLat), in Lattice field theory. Proceedings, 22nd International Symposium, Lattice 2004, Batavia, USA, June 21-26, 2004 (2004), pp. 844–849, hep-lat/0409069, URL http://dx.doi.org/10.1016/j.nuclphysbps.2004.11.286.
- [20] G. S. Bali, S. Collins, S. Dürr, and I. Kanamori, Phys. Rev. **D91**, 014503 (2015), 1406.5449.